

## **Research Article**

Supplementary Table 1: Characteristics of the telephone survey.

Telephone survey	Ontario
Total telephone numbers	57,010
Total of respondents	1,008
Respondents with indigenous ancestry	50
Female non-indigenous	476
Male non-indigenous	475
Other gender non-indigenous	3
Refuse non-indigenous	2
Don't know non-indigenous	2
Percentage mobile numbers	21.40%
Date start survey	7-Jan-20
Date end survey	13-Jul-20
Periods of interview weekdays	10:00 a.m. to 9:00 p.m. EST
Periods of interview weekends	2:00 p.m. to 9:00 p.m. EST
Average length phone call	28 minutes
Overall response rate	1.80%

## **Corresponding Author**

Margot H Margot.Hurlbert@uregina.ca

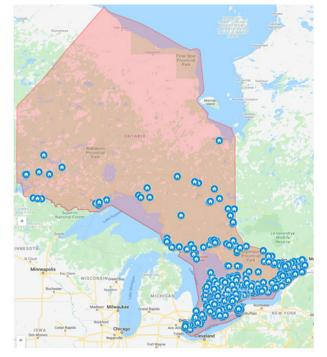
## Editor

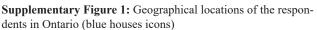
Linxiao Qiang

## Dates

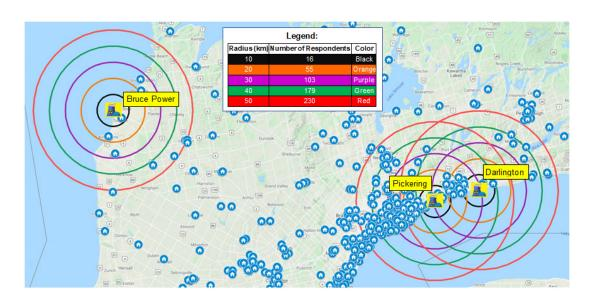
Received: 09-Oct-2022, Manuscript No. JNEP-GT-22-76802; Editor assigned: 12-Oct-2022, PreQC No. JNEPGT-22-76802 (PQ); Reviewed: 26-Oct-2022, QC No. JNEP-GT-22-76802; Revised: 04-Novc-2022, Manuscript No. JNEPGT-22-76802 (R); Published: 11-Nov-2022, DOI: 10.11131/JNEP-GT-22/1000011

Copyright: © 2022 Margot H. This is an open-access article distributed under the terms of the Creative Commons Attribution License, which permits unrestricted use, distribution, and reproduction in any medium, provided the original author and source are credited.









**Supplementary Figure 2:** Geographical locations of the NPS in Ontario with their radii of influence.